Revenues for the Novice



#iasboAC25

Wednesday, April 30, 2025, 8:00AM – 9:00AM

Scan the QR Code to Access the Presentation

IASBO Principles of School Finance Professional Development Committee



PURSUING YOUR PURPOSE with



CELEBRATING

YEA

Introductions:



Joseph McCurdy, Speaker

Assistant Superintendent/CSBO Oak Lawn Community High School District 229 Oak Lawn, Illinois

CELEBRATING

YEARS

CONFERENCE

PURSUING YOUR PURPOSE with

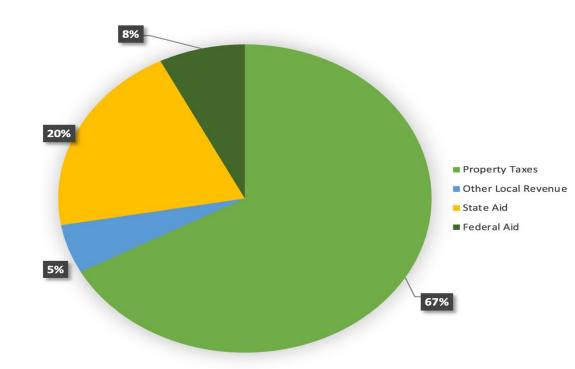


#iasboAC25

Griffin Sonntag, Speaker

Assistant Superintendent/CSBO Pleasantdale School District 107 Burr Ridge, Illinois

Learning Outcomes: Identify Sources of Revenue



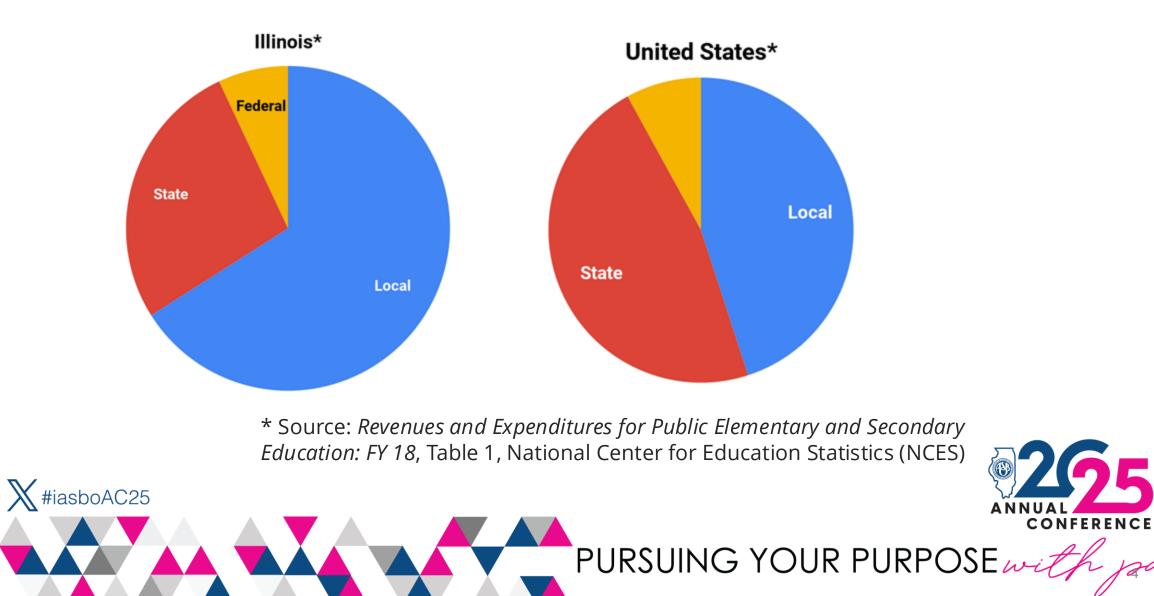
#iasboAC25

- Local Revenues
 - **Property Taxes** • CPPRT
 - Other Local Sources
- State Revenues
 - Evidence-Based Funding
 - Categorical Grants
 - Federal Revenues

Sample School District



Revenue by Source Comparison



CELEBRATING 755 YEARS

Local Property Taxes

- Main source of revenue
- Property Tax Cycle

 Levy & Extension Process
- Property Tax Extension Limitation Law (PTELL)

TOTAL PAYMENT	DUE	2022 Secor	nd Instal	Iment P	roperty Ta	x Bill - Cook C	County Electron	ic Bill
\$0.00	\$0.00		Volume	Code	Tax Year	(Pavable In)	Township	Classification
By 04/01/2024		27-02-405-009-0000	146	28011	2022	(2023)	ORLAND	2-04
IF PAYING LATE, PLEASE PAY	04/0	12/2024 - 05/01/2024 05 \$0.00	/02/2024		024 06	/02/2024 - 07/01/		TEREST IS 1.5% PER
		TAXI	IG DISTR	RICT BR	EAKDOWN			
Taxing Districts			2022	Тах	2022 Rate	2022 %	Pension	2021 Ta:
MISCELLANEOUS TAXES								
South Cook Mosquito Abate	ment Harve	у	14	1.50	0.021	0.20%		13.5
Metro Water Reclamation Di	ist of Chicag	0	258	3.33	0.374	3.65%	26.93	272.0
Orland Fire Protection District	ct		961	1.47	1.392	13.59%	165.77	920.0
Miscellaneous Taxes Tot	al		1,234	1.30	1.787	17.44%		1,205.5
SCHOOL TAXES								
Moraine Valley College 524	Palos Hills		293	3.55	0.425	4.15%		280.56
Consolidated HS District 230	Orland Par	rk	1,920	0.86	2.781	27.14%	38.67	1,830.05
Orland School District 135			2,553	3.55	3.697	36.08%	98.77	2,433.18
School Taxes Total			4,761	7.96	6.903	67.37%		4,543.79
MUNICIPALITY/TOWNSHIP	TAXES							
Orland Park Library Fund			201	1.00	0.291	2.84%	15.19	224.31
Village of Orland Park			431	1.69	0.625	6.10%	228.62	429.3
Road & Bridge Orland			26	5.94	0.039	0.38%		27.06
General Assistance Orland			4	1.14	0.006	0.06%		4.27
Town of Orland			51	7.33	0.083	0.81%	4.83	54.12
Municipality/Township Ta	axes Total		721	1.10	1.044	10.19%		739.14
COOK COUNTY TAXES								
Cook County Forest Preserv	e District		55	5.95	0.081	0.79%	1.38	41.30
Consolidated Elections			(0.00	0.000	0.00%		13.53

county of Cook

ook County Health Eacilitie

	TAX CAL	CULATOR		IMPORTANT	MESSAGES
2021 Assessed Value 2022 Property Value 2022 Assessment Level 2022 Assessed Value	27,045 270,450 X 10% 27,045	2022 Total Tax Before Exemption Homeowner's Exemption Senior Citizen Exemption Senior Freeze Exemption	ns 8,101.61 -1,024.60 .00 .00		
2022 State Equalizer 2022 Equalized Assessed Valu	X 2.9237 ie (EAV) 79.071	2022 Total Tax After Exemption			
2022 Local Tax Rate 2022 Total Tax Before Exempti	X 10.246%	First Installment Second Installment + Total 2022 Tax (Payable in 2023	7,077.01 3,773.49 3,303.52		
	6,101.61		7,077.01	PROPERTY LOCATION	MAILING ADDRESS

0.077

0.512

0.75%

5.00%

100.003

93.28

51.27

372.41



Levy and Extension Process

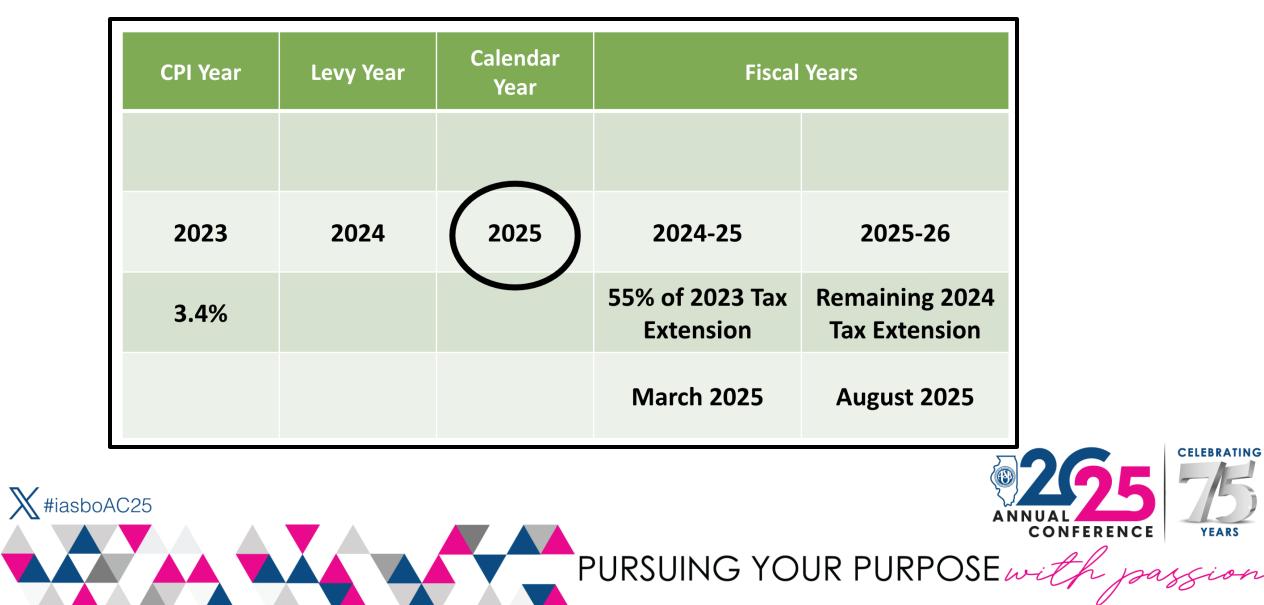
Levy – amount of tax revenue (actual dollars) requested

Tax Extension – amount of tax revenue **approved**

Plan levy (Admin) - Analyze and estimate
Adopt Levy (Board) - Board Action
Tax Extension (Clerk) - Determine approved taxes
Collection (Treasurer) - Tax bills to taxpayers
Distribution (Treasurer) - Send tax receipts to taxing districts



The Property Tax Cycle



Assessment Process

- Goal = value of *taxable* properties in district (tax base)
 Equalized Assessed Value (EAV)
- Tax Exempt Properties
 - Government property
 - \circ Legally Not-for-Profits
 - Places of worship, some hospitals
- Tax Increment Financing (TIF) Districts
 - $_{\odot}$ Additional value not added to district tax base

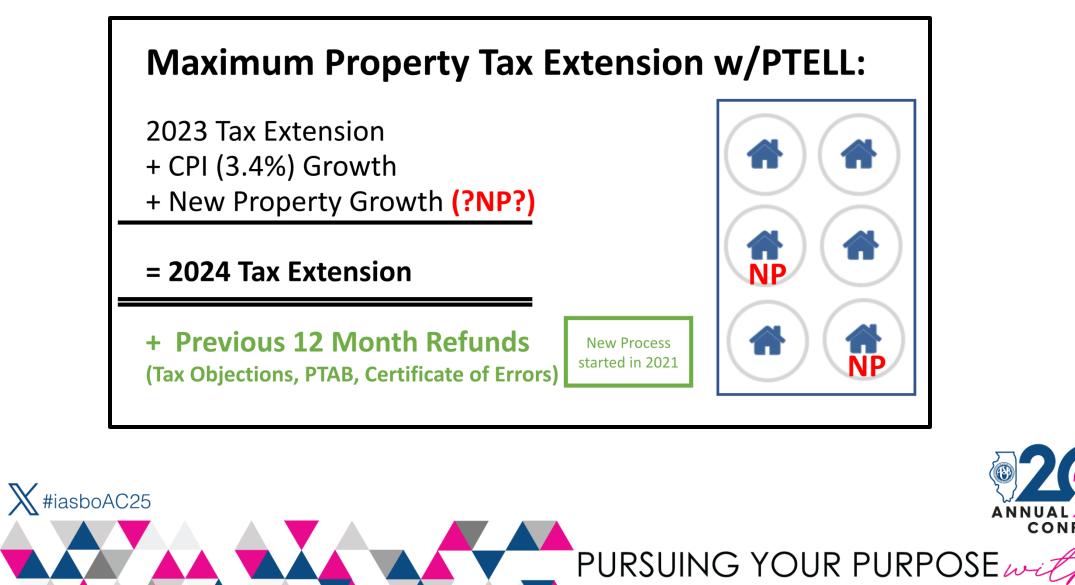


Property Tax Extension Limitation Law (PTELL)

- "Tax Cap" enacted in Collar Counties in 1991 and Cook County in 1995
- Limits amount of property tax revenue a district may receive by 5% or CPI, whichever is less
 - Consumer Price Index (All Urban Consumers)
 - \odot Essentially "rate of inflation"
 - $\odot\,\text{Does}$ not limit "New Property"



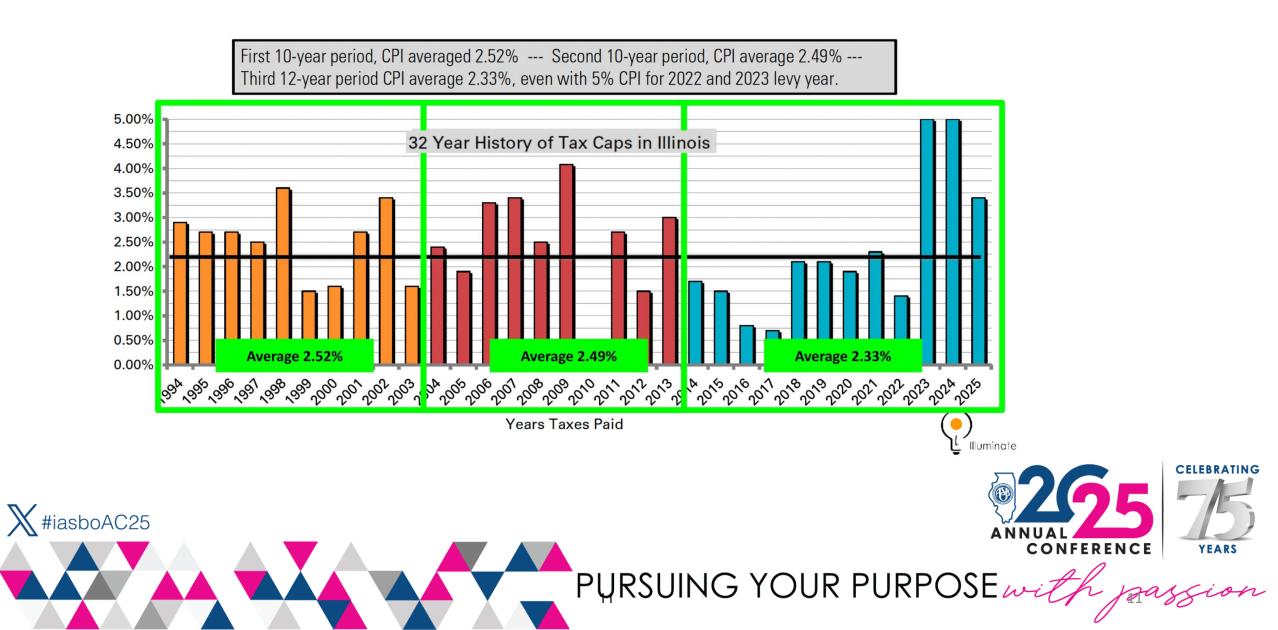
Property Tax Extension Limitation Law (PTELL)







Consumer Price Index (CPI)



Truth in Taxation – Over 5%

- At least 20 days before adopting levy, Board must estimate the levy
- If the aggregate estimate is more than 105% of the aggregate extension in the prior year, must have public hearing
 - "Aggregate" does not include Bonds, but DOES include SEDOL IMRF (Lake County)
- Hearing cannot coincide with budget hearing



Truth in Taxation (cont.)

- Must publish notice of hearing

 No more than 14 days and no less than 7 days prior to hearing
- Notice published in English language newspaper of general circulation in District
- Notice cannot be placed in part of newspaper with legal notices and classified ads
- Specifies form of notice if notice includes ANY information in addition to prescribed notice, it is invalid (and so is your levy!)
- Notice must be at least one-eighth of a page, use no less than 12 point type, and have black border no less than one-quarter inch wide.



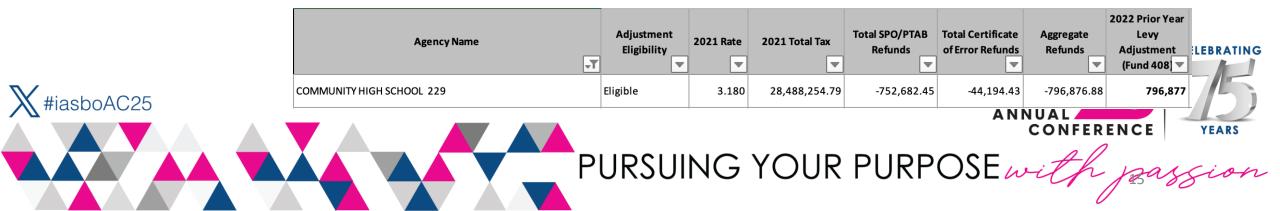
Levy Example (cont.)

- October 15th Estimated Levy
- November 4th Notice in Paper
- November 12th Levy Hearing
- November 12th Final Adoption
- November 13th File with County Clerk
- Not due till Last Tuesday in December but this provides an extra month for mishaps.



SB 508 "Prior Year Levy Adjustment"

- Modified Section 18-233 of the Illinois Property Tax Code
- Began in levy year 2021
- *Automatically* increases levies to making districts "whole" for all refunds (prior year decreases) that result from:
 - Issuance of a certificate of error
 - Circuit Court Orders issued pursuant to assessment valuation complaint under Section 23-15
 - PTAB decision
- On or before November 15th of each year, the County Treasurer shall certify the aggregate refunds.



Corporate Personal Property Replacement Tax (CPPRT)

- Created in the late 1970s when the personal property tax was repealed. The allocation mechanism has remained the same ever since.
- Districts may use CPPRT revenues for any lawful purpose.
- For some districts, CPPRT is a large line-item, for others, it is not; amount received depends upon the makeup of the community in the 1970s.



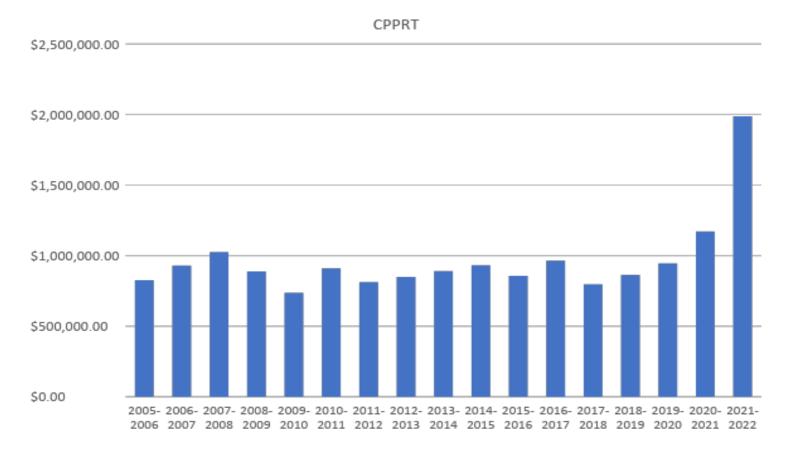
Corporate Personal Property Replacement Tax (CPPRT)

Understanding The Least Known Term in School Finance What are Corporate Personal Property Taxes?

- Prior to the Illinois Constitution of 1970, property taxes were levied on both real property (land and buildings) and personal property (moveable property).
- As it became more complex for governments to collect personal property taxes, it was eliminated as part of the creation of Illinois' first income tax in 1969.
- A law enacted in 1979 created Personal Property Replacement Tax (PPRT) to replace lost revenues when personal property taxes were eliminated. Today those taxes are 2.5% on incomes for corporations and 1.5% on incomes for partnerships, trusts and S corporations.
- Those taxes are paid to the Illinois Department of Revenue and then allocated to local governments and are considered "local revenues".
- The allocation to each local government is based on their share of the total personal property taxes collected in 1976 for Cook County and 1977 for everywhere else.
- If a part of the former PPRT was used to pay off "debt service" or retirement obligations, current PPRT money must go towards that purpose.



CPPRT Trends

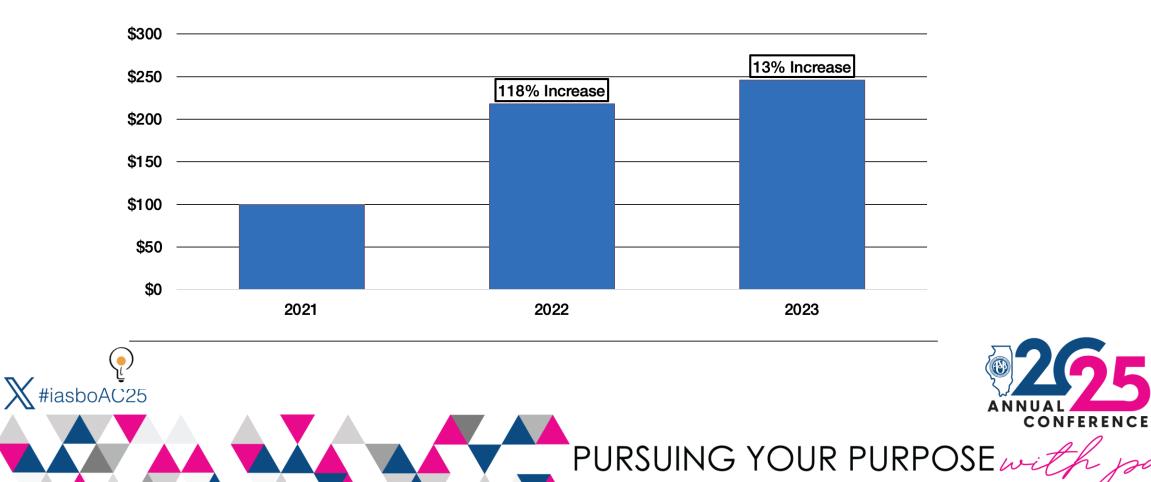


V#iasboAC25 PURSUING YOUR PURPOSE with mysion

Increased CPPRT in FY22 & FY23

What has Happened to CPPRT Revenues Since 2021?

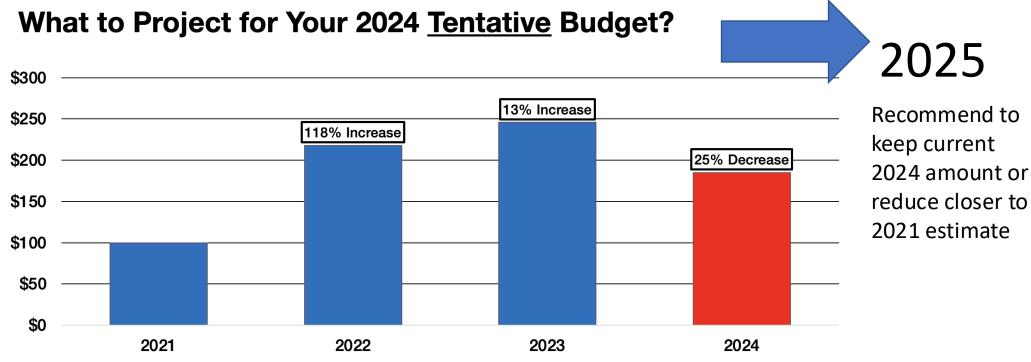
Growth Per \$100 Dollars in CPPRT Revenues Since 2021



CELEBRATING

YEARS

The Future of CPPRT ? ?



While the IDOR has stated that CPPRT will decrease, the magnitude is a pure guess. Prior to adopting your final budget, IDOR will release its final estimates and adjustments should be made.



Corporate Personal Property Replacement Tax (CPPRT)

Why Will CPPRT Decrease?

A High-Level Explanation to a Complex Question

- In 2022, a federal law was passed to limit the State and Local Tax (SALT) deduction cap to \$10,000. Thus, an individual's ability to deduct state taxes, which includes r/e taxes and income taxes, is now limited to \$10,000.
- In August 2021, Illinois adopted a work-around to SALT by creating a Pass-Through Entity (PTE) tax. This allows income taxes to be charged through the business (which is fully deductible) rather than passing it through to the individual, which is capped at the \$10,000 figure.
- The net result is that taxes shifted from the individual to the business. The large increase in taxes now paid through businesses is a major reason why CPPRT increased. Note that economic growth also contributed to the increase in tax receipts.
- The IDOR distributes collections based on estimated payments made by business and the historically reliable model used to estimate the allocate of these revenues between CPPRT and the Local Government Distributive Fund (LGDF).
- The model did not contemplate the PTE tax and consequently "significantly more amounts of revenues" will be statutorily reallocated through personal income tax distributions rather than PPRT distributions.



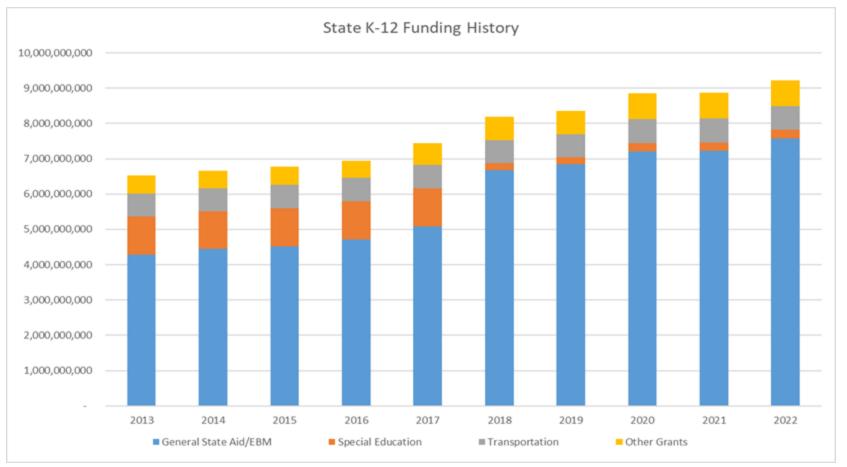
State Revenues

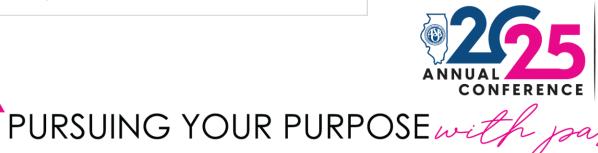




Recent State Funding History

#iasboAC25







State Funding Proration

#iasboAC25

Proration History											
	GSA/EBF	Regular Transportation	Special Education Transportation	Special Education Private Facility							
2022	100.0%	95.0%	100.0%	80.0%							
2021	100.0%	89.3%	85.2%	78.0%							
2020	100.0%	84.5%	82.9%	80.0%							
2019	100.0%	81.7%	85.7%	80.0%							
2018	100.0%	84.3%	91.0%	90.0%							
2017	100.0%	71.2%	91.8%	96.0%							
2016	92.1%	70.3%	96.8%	94.0%							
2015	87.2%	72.1%	97.0%	97.0%							
2014	88.7%	73.7%	97.2%	94.0%							
2013	89.2%	75.5%	99.7%	92.0%							
2012	95.0%	77.8%	100.0%	87.0%							
2011	100.0%	74.0%	100.0%	100.09							
2010	100.0%	100.0%	100.0%	99.0%							

Special Education Personnel, Funding for Children and Orphanage have remained fully-funded



PURSUING YOUR PURPOSE



Distribution of State Funding

2017 & Prior

- 3001 GSA
- 3105 Funding for Children Requiring Special Education
- 3110 Special Education Personnel
- 3145 Special Education Summer School
- 3305 Bilingual TBE/TPI

2018 & Beyond

#iasboAC25

3001 Evidenced Based Funding includes 3105, 3110, 3145, 3305

Ongoing

- 3100 Spec Ed Private Facility
- 3120 Spec Ed Orphanage
- 3500 Transportation Regular ۰
- 3510 Transportation Spec Ed •
- 3705 Early Childhood

PURSUING YOUR PURPOSE wit



YEARS

#iasboAC25

FY	Tier	Base Funding Minimum	Tier Funding	PTRG \$	State Contribution	New Tier Funding % of Base Minimum	% of Adequacy
2017-2018	Tier 2	3,087,919	167,512	-	3,255,432	5.4%	70.0%
2018-2019	Tier 1	3,266,585	437,450	2,125,024	5,829,059	13.4%	62.7%
2019-2020	Tier 1	5,829,059	229,437	-	6,058,496	3.9%	67.0%
2020-2021	Tier 2	6,058,496	-	-	6,058,496	0.0%	61.0%
2021-2022A	Tier 2	6,058,496	213,517	-	6,272,014	3.5%	
2021-2022B	Tier 1	6,058,496	481,447	-	6,539,944	7.9%	68.5%
2022-2023	Tier 1	6,407,663	880,293	-	7,287,956	13.7%	66.7%
2023-2024	Tier 1	7,287,956	812,734	-	8,100,690	11.2%	72.2%
2024-2025	Tier 1	8,100,690	685,005	-	8,785,695	8.5%	74.0% <mark>.</mark>

Snapshot: Same School District

PURSUING YOUR PURPOSE with





A B C	D E F G H	I J K
Distri	ct FY 24 Evidence-Based Funding F	Results
Click on the yellow cell to select your If you do not know your district's RCDT you	r district ID (RCDT) from the drop down list. u can find it in the Base Calc Tab.	
0701622901600		
District Name		District Type
OAK LAWN COMM H S DIST 22	29	High School
Average Student Enrollment		Adequacy Target
1,858.98		\$31,675,172.54
Final Resources	Final Resources / Adequacy Target = Percent of Adequacy	Percent of Adequacy
\$22,861,841.33		72%
Tier Assignment		Tier Funding
1	Base Funding Minimum	\$812,734.11
Base Funding Minimum	Tier Funding =	Gross State Contribution
\$7,287,955.68	Gross State Contribution	\$8,100,689.79

#iasboAC25





ANGE = LOCAL_CAPACITY_TARGET					0	0	10 #	12	13	14 #		16	17 # 1	20	22	24	25	2
District ID District II 000000000022 ALT SCH-ADAMS/PIKE ROE (000000000023 00101002000 SAFE SCH-ADAMS/PIKE ROE (00000000003 000101012020 PAYSON COMM UNIT SCHOO 00100102020 00101012020 PAYSON COMM UNIT SCHOO 00100020200 00101012020 GAMW POYSON COMM UNIT SCHOO 00100402600 00101020200 BROWN COUNTY C USCHOD 00100402600 00090102000 BROWN COUNTY C USCHOD 0090102000 0090402600 NRGINIA C U SCH DIST 64 06900602600 06900612000 MREBIOSIA-CHAMBERSBUR 06900620200 05900612000 JACKSONVILL SCHOOL DIST 0590102000 05900612000 JACKSONVILL SCHOOL DIST 0590102000 05900612000 JACKSONVILL SCHOOL DIST 0590002000 0590062000 MREBODSIA-CHAMBERSBURY C U SCH 0750002000 050002000 JACKSONVILL SCHOOL DIST 0750002000 050002000 JACKSONVILL SCHOOL DIST 07501020200 05012200 WINCHESTER C U SCH DIST 12 08600102600 WINCHESTER C U SCH DIST 12 08600102600 WINCHESTER C U SCH DIST 12 086001026000 XIT SCH & BON/FEINNGHAM	FT	2 3	4	0	8	3	10 #	12	15	14 #		16	1/ # 1	20	22	24	25	
District ID District I 00000000092 ALT SCH-ADAMS/PIKE ROE (////////////////////////////////////																		
V 00000000093 ALT SCH-ADAMS/PIKE ROE 00000000093 SAFE SCH-ADAMS/PIKE ROE 00100102020 PAYSON COMM UNIT SCHOQ 00100102020 DAVSON COMM UNIT SCHOQ 00100102020 CAMP FOINT U SCHOOL 00100102020 CAMP FOINT U SCHOOL 0010040200 COMMUNITY UNIT SCHOQ 0010040200 COMMUNITY UNIT SCHOOL 00050012000 BROWN COUNTY U SCHOL 00906402000 ACENTRAL CU SCHOL 00906402000 ACENTRAL CUSD 262 06900612000 MREBDOSIA-CHAMBERSBUR 0690102000 AKESONVILLE SCHOOL 0690102000 JACKSONVILLE SCHOOL 07500402000 GRIGSSVILL-EPRKY CU SCH 0750102000 INEETRIN CU SCH DIST 0750102000 INEETRIN CU SCH DIST 08600102600 WINCHESTER CU SCH DIST 08600020600 XITSCH-MOND, KETFINGHAM	Local Capacity Target &	Local Resources	5					Weighted Av	erage	12.08	Weighted Standard Deviation		.96					
Image: Construction 000000000093 ALT SCH-ADAMS/PIKE ROE 000000000093 SAFE SCH-ADAMS/PIKE ROE 001010120200 PArSON COMM UNIT SCHOO 001001020200 LIBERTY COMM UNIT SCHOO 001001020200 CAMP POINT CU SCHOOL 001010420200 COMMUNITY UNIT SCHOOL 001010402000 COMMUNITY UNIT SCHOOL 00010402000 GROWN COUNTY UNIT SCHOOL 00090052000 BEARDSTOWN CU SCH DI 000906402000 ACCENTRAL CUSD 262 06890062000 MREBIDOSIA-CHAMBERSBURG 06990642020 ACCENTRAL CUSD 262 06907020200 ACCENTRAL CUSD 21 07501020200 PICEAMAT HILL C USCH DIST 1 07501020200 MEREDSUAL CUSCH DIST 12 08600102600 WINCHESTER CUSD 12 08600020200 ALT SCH-MONGAN CUSCH DIST FINI					View Your Adjusted EAV													
w 1000000000033 SAFE SCH-ADAMS/PIKE ROE 10010000000033 SAFE SCH-ADAMS/PIKE ROE 100100102600 PAYSON COMMUNITS CHOO 100100102600 LIBERTY COMM UNITS CHOO 100100102600 CAMP POINT C U SCHOOL 10010026200 LIBERTY COMM UNITS CHOO 100100402600 COMMUNITY UNITS CHOOL 10010402600 GOMMUNITY UNITS CHOOL 1003012600 BROWN COUNTY U SI SCHOOL 100904620500 RCENTRAL U SCHOOL 10090462060 ACCENTRAL CUSD 262 10690642060 ACCENTRAL CUSD 262 10690642060 RERBOSIA-CHAMBERSBUR 10690642060 RERBOSIA-CHAMBERSBUR 10690642060 RERBOSIA-CLUSD 262 10690642060 RERBOSIA-CLUSD 0. 10690642060 RERBOSIA-CLUSD 0. 10750042060 REIGSVILLE-PRICOLD. 10750042060 REISSVILLE-PRICOLD. 107501202600 WETERN CUSD 12 1086001202600 WINCHESTER CUSD 12 108600202600 VETERN CUSD 12 108600202600 XITCH-BOND/EFINICHAM			Total State		Calculation													
w 1000000000033 SAFE SCH-ADAMS/PIKE ROE 10010000000033 SAFE SCH-ADAMS/PIKE ROE 100100102600 PAYSON COMMUNITS CHOO 100100102600 LIBERTY COMM UNITS CHOO 100100102600 CAMP POINT C U SCHOOL 10010026200 LIBERTY COMM UNITS CHOO 100100402600 COMMUNITY UNITS CHOOL 10010402600 GOMMUNITY UNITS CHOOL 1003012600 BROWN COUNTY U SI SCHOOL 100904620500 RCENTRAL U SCHOOL 10090462060 ACCENTRAL CUSD 262 10690642060 ACCENTRAL CUSD 262 10690642060 RERBOSIA-CHAMBERSBUR 10690642060 RERBOSIA-CHAMBERSBUR 10690642060 RERBOSIA-CLUSD 262 10690642060 RERBOSIA-CLUSD 0. 10690642060 RERBOSIA-CLUSD 0. 10750042060 REIGSVILLE-PRICOLD. 10750042060 REISSVILLE-PRICOLD. 107501202600 WETERN CUSD 12 1086001202600 WINCHESTER CUSD 12 108600202600 VETERN CUSD 12 108600202600 XITCH-BOND/EFINICHAM			Enrollment	1,825,203.38				Total Weighte	d Value	22,057,303.05	Total Weighted Variance	88,568,066						
w 1000000000033 SAFE SCH-ADAMS/PIKE ROE 10010000000033 SAFE SCH-ADAMS/PIKE ROE 100100102600 PAYSON COMMUNITS CHOO 100100102600 LIBERTY COMM UNITS CHOO 100100102600 CAMP POINT C U SCHOOL 10010026200 LIBERTY COMM UNITS CHOO 100100402600 COMMUNITY UNITS CHOOL 10010402600 GOMMUNITY UNITS CHOOL 1003012600 BROWN COUNTY U SI SCHOOL 100904620500 RCENTRAL U SCHOOL 10090462060 ACCENTRAL CUSD 262 10690642060 ACCENTRAL CUSD 262 10690642060 RERBOSIA-CHAMBERSBUR 10690642060 RERBOSIA-CHAMBERSBUR 10690642060 RERBOSIA-CLUSD 262 10690642060 RERBOSIA-CLUSD 0. 10690642060 RERBOSIA-CLUSD 0. 10750042060 REIGSVILLE-PRICOLD. 10750042060 REISSVILLE-PRICOLD. 107501202600 WETERN CUSD 12 1086001202600 WINCHESTER CUSD 12 108600202600 VETERN CUSD 12 108600202600 XITCH-BOND/EFINICHAM													Cumulative	Local Capacity				
w 1000000000033 SAFE SCH-ADAMS/PIKE ROE 10010000000033 SAFE SCH-ADAMS/PIKE ROE 100100102600 PAYSON COMMUNITS CHOO 100100102600 LIBERTY COMM UNITS CHOO 100100102600 CAMP POINT C U SCHOOL 10010026200 LIBERTY COMM UNITS CHOO 100100402600 COMMUNITY UNITS CHOOL 10010402600 GOMMUNITY UNITS CHOOL 1003012600 BROWN COUNTY U SI SCHOOL 100904620500 RCENTRAL U SCHOOL 10090462060 ACCENTRAL CUSD 262 10690642060 ACCENTRAL CUSD 262 10690642060 RERBOSIA-CHAMBERSBUR 10690642060 RERBOSIA-CHAMBERSBUR 10690642060 RERBOSIA-CLUSD 262 10690642060 RERBOSIA-CLUSD 0. 10690642060 RERBOSIA-CLUSD 0. 10750042060 REIGSVILLE-PRICOLD. 10750042060 REISSVILLE-PRICOLD. 107501202600 WETERN CUSD 12 1086001202600 WINCHESTER CUSD 12 108600202600 VETERN CUSD 12 108600202600 XITCH-BOND/EFINICHAM						Final	Final	Local Capacity		Weighted LCR			Distribution	Percentage	Local Capacity Target		Base Funding Minimum	
10000000033 SAFE SCH-ADAMS/PIKE ROE 100100000033 SAFE SCH-ADAMS/PIKE ROE 10010022000 PAYSON COMM UNIT SCH00 10010022000 LIBERTY COMM UNIT SCH00 10010020200 CAMIP PIOINT CU SCH00L DISTRICT 10010020200 CAMIP PIOINT CU SCH00L DISTRICT 100100402000 BARNIN COUNT SCH00L DISTRICT 100100402000 BARNIN COUNT CU SCH DISTRICT 10010012000 BARNIN COUNT CU SCH DISTRICT 100901502000 RANNIN CU SCH00L DISTRICT 100904202000 TRIOPIA CU SCH00L DISTRICT 100904202000 RIKOSNUL FUNCHOOL DISTRICT 100904202000 RIKOSNUL FUNCHOOL DISTRICT 10090420000 PLEASANT HILL CU SCH DIST 100750042000 RIKESVILLESCH00L DISTRICT 10750042000 RIKESVILLESCH00L DISTRICT 107501202000 RIKESVILLESCH00L DISTRICT 1080002020200 RIKESVILLESCH00L DISTRICT	District Name	County	Organization Type	Total ASE	Adjusted EAV	Adequacy Target	Adequacy Target Per Student	Ratio A (LCR)	Adjusted LCR	Value	Variance	Weighted Variance	Resulting in a Percentile Rank	(LCP)	(LCT)	2022 CPPRT	(Gross FY 23 Distributions)	Preliminary Resources
10000000033 SAFE SCH-ADAMS/PIKE ROE 100100000033 SAFE SCH-ADAMS/PIKE ROE 10010022000 PAYSON COMM UNIT SCH00 10010022000 LIBERTY COMM UNIT SCH00 10010020200 CAMIP PIOINT CU SCH00L DISTRICT 10010020200 CAMIP PIOINT CU SCH00L DISTRICT 100100402000 BARNIN COUNT SCH00L DISTRICT 100100402000 BARNIN COUNT CU SCH DISTRICT 10010012000 BARNIN COUNT CU SCH DISTRICT 100901502000 RANNIN CU SCH00L DISTRICT 100904202000 TRIOPIA CU SCH00L DISTRICT 100904202000 RIKOSNUL FUNCHOOL DISTRICT 100904202000 RIKOSNUL FUNCHOOL DISTRICT 10090420000 PLEASANT HILL CU SCH DIST 100750042000 RIKESVILLESCH00L DISTRICT 10750042000 RIKESVILLESCH00L DISTRICT 107501202000 RIKESVILLESCH00L DISTRICT 1080002020200 RIKESVILLESCH00L DISTRICT					-	-	Perstudent						of LCR	Capped at 90			Distributions	
10000000093 SAFE SCH-ADAMS/PIKE ROE 100100102260 PAYSON COMM UNIT SCHOO 1001002260 ILERTY COMM UNIT SCHOO 1001002260 ILERTY COMM UNIT SCHOO 1001002260 CAMP POINT CU SCHOOL 10010022600 CAMP POINT CU SCHOOL 100100402600 CAMP POINT CU SCHOOL 10010402600 BEANDX COUNT CU SCH DIST 10009062000 BEANDX COUNT CU SCH DIST 10090620200 IRENVIN CU SCHOOL DISTRICT IN 10090640200 10090640200 VIRGINIA CU SCH DIST 64 10090640200 IRENVIR CU SCHOOL DISTRICT 10090640200 10090640200 MAYERLY CU SCHOOL DISTRICT 10090640200 10090640200 IRICPIA CU SCHOOL DISTRICT 10090640200 10090640200 IRICPIA CU SCHOOL DISTRICT 10090640200 10090640200 IRICSNIL EVENCOL DISTRICT 10750040200 10750040200 IRICSNIL EVENCOL DIST 10750102000 IRICSNIL EVENCOL DIST 10750102000 INCERTER CU SCH DIST 1 108600102600 WIRCHESTER CU SCH DIST 1 108600102600 WIRCHESTER CU SCH DIST 1 1086001026000 WIRCHESTER CU SCH DIST 1	MS/DIKEROE (Mas 46)	ADAMS	Regional	31.31		464,554.07	14.837.24	0	0			-	0.00	6 10.00%	46.455.40	-	331,463.73	377,919,1
103103102600 PAYSDN COMM UNT SCHOOL 103103102600 LIBERTY COMM UNT SCHOOL 10310302260 LIBERTY COMM UNT SCHOOL 10310302260 CAMP POINT CU SCHOOL DI 10010302260 COMM POINT CU SCHOOL DI 10010302260 COMMUNITY UNIT SCHOOL DI 100301302200 BRONN COUNTY CU SCH DISTICT 11 100905102000 BRADSTOWC CU SCH DISTICT 10090502000 BRADSTOWC CU SCH DISTICT 100905402000 HARINAL CU SCH DISTICT 100905402000 RANKLIN CU SCHOOL DISTICT 100905402000 RANKLIN CU SCHOOL DISTICT 100905402000 READSTOWC CU SCHOOL DISTICT 100905402000 READSTOWC CONCOLD JISTICT 100905102000 READSTOWC CU SCHOOL DISTICT 107500402000 RIGISSVILL-EPRIKY CU SCHOOL DISTICT 1075010202000 PIELAMAT HILL CU SCH DIST 107501220000 107501202000 WESTERN CUSD LU SCHOOL DISTICT 107501202000 WINCHESTRE CU SCH DIST 12 1086001202000 WINCHESTRE CU SCH DIST 12 1086001202000 WINCHESTRE CU SCH DIST 12 1086001202000 WINCHESTRE CU SCH DIST 12		ADAMS	Regional	64.64		921.850.67	14,261.30	0	0				- 0.00		92.185.06		675.848.55	768.033.6
100100202600 LIBERTY COMM UNIT SCHOOL 100100202600 CAMP POINT C U SCHOOL DI 100100402600 COMMUNIT V UNIT SCHOOL DI 1001010402600 COMMUNIT V UNIT SCHOOL DI 100010402600 COMMUNIT V UNIT SCHOOL DISTRICI T 10000122000 BRAND SCHWT V US CH DI 100906402600 BRAND SCHWT V US CH DI 100906402600 AC CENTRAL CUS 2 CA 100906402600 AC SCHOOL DISTRICI 100906402600 AC SCHOOL DISTRICI 100906402600 AC SCHOOL DISTRICI 100907026000 JACKSONVILLE SCHOOL DISTRICI 100900702000 JACKSONVILLE SCHOOL DISTRICI 107500402000 GIRGIGSVILLE-PRERY CUS CH 107501020200 JRESTRIC VUS DI J 108600102600 WINCHESTRIC VUS CH DIST 1 108600202600 SCITT-MONGRAN CUS CH DIST 1 108600202600 SCIT-MONGRAN CUS CH DIST 108600202600 SCIT-MONGRAN CUS CH D		ADAMS	Unit	469.95	67,547,660.00	6,469,310.53	13,765,95	10.44	10.44	4,906.27		2.68 1,259			2,631,715.52	142,788.08	2.381.625.07	5,156,128.6
0010402600 COMMUNITY UNIT SCHOOL (00117202200 00117202200 QUINCY SCHOOL DISTRICT 11 000012200 BROWN COUNTY CU SCH DIS 00090120200 BEARDSTOWN CU SCH DIS 00090642200 VIRSINAC U SCH DIS 00090642200 VIRSINAC U SCH DIS 00090642200 VIRSINAC U SCH DIS 00090642200 VACRIY CU SCH DIS 06900012060 WARERY CU SCH DOLD DIST 06900120200 MEREDDSACHAMBERSBUR 0690120200 MEREDDSACHAMBERSBUR 0091702000 IACSONVILLE SCHOOL DIST 07500402000 GRIGGSVILLE-PERRY CU SCH DIST 0750102000 INESTERN CUS DI 2 0750102000 INESTERN CUS CH DIST 0750102000 WISTERN CUS CH DIST 0750102000 WISTERN CUS CH DIST 08600102600 WINCHSTER CUS CH DIST 08600102600 VINCHSTER CUS CH DIST 08600102600 VINCHSTER CUS CH DIST		ADAMS	Unit	583.52	80,220,865.00	7,524,808.43	12,895.54	10.66	10.66	6,220.32		2.01 1,172		6 41.91%	3,153,647.21	231,352.98	2,381,784.19	5,766,784.3
00117202200 QUINCY SCHOOL DISTRICT 1 005001022600 BROWN COUNTY CU SCH DIS 00051052000 BRADSTOWN CU SCH DIST 000910520200 PRANSTUNK CU SCH DIST 00090620200 VIRGINIA CU SCH DIST 54 0090602200 RANKLINK CU SCHOOL DIST 06900102600 FRANKLINK CU SCHOOL DIST 06900102600 MEREDOSIA-CHAMBERSBUR 0690102600 MEREDOSIA-CHAMBERSBUR 0690102600 PLEASANT HILL CU SCHOOL DIST 07500402600 RIGGSVILL-EPRENY CU SCH 0750102600 INEETREN CU SCH DIST 10 0750102600 WISTERN CU SCH DIST 12 08600102600 WISTERN CU SCH DIST 12 08600102600 WISTERN CU SCH DIST 12 08600026000 XIT SCH ANDRYEFTEN CU SCH DIST 1 08600026000 XIT SCH ANDRYEFTEN CU SCH DIST 1	C U SCHOOL DIST 3	ADAMS	Unit	811.20	119,013,181.00	10,785,305.20	13,295.49	11.03	11.03	8,947.53		1.10 892	.32 44.00	6 44.00%	4,745,534.28	433,019.60	3,633,559.92	8,812,113.8
00500102600 BROWN COUNTY C U SCH DIST 0090150200 BEARDSTOWN C U SCH DIST 00906402600 VIRGINAC U SCH DIST 54 0092602600 VIRGINAC U SCH DIST 54 0092602600 A C ENTRAL CUSD 262 0690102500 FARAKLIK U SCHOOL DIST 0690102500 MAREDISIA-CHAMBERSBURG 0690102500 MEREDISIA-CHAMBERSBURG 0690102500 INTOPIA CU SCHOOL DISTR 0690102500 IACKSONVILLE SCHOOL DISTR 0591002500 IACKSONVILLE SCHOOL DISTR 0591002500 INEGROSVILLE-PERRY CU SCH 07500402600 GRIGSSVILLE-PERRY CU SCH DIST 0750102600 INEETRIN CU SCH DIST 0750102600 INEETRIN CU SCH DIST 08600102600 INOCHSTER CU SCH DIST 08600102600 SUCTI-MORGAN CU SCH DIST 086000202600 ALT SCH =MONGAF 00000000092 ALT SCH =MONGAF	UNIT SCHOOL DIST 4	ADAMS	Unit	634.56	92,487,250.00	8,427,434.53	13,280.75	10.97	10.97	6,961.12		1.23 780	.50 43.66	43.66%	3,679,417.91	266,647.10	2,777,896.51	6,723,961.5
00901502600 BEARDSTOWN C U SCH DIST 00096402600 VIRGINIA C U SCH DIST 64 00906402600 A C CENTRAL CUSD 262 06900102600 FRANKLIN C U SCHOOL DIST 06901002600 MAYERIX C U SCHOOL DIST 06901026000 MERED0SIA-CHAMBERSBURG 06902702600 TROPIAC U SCHOOL DIST 06902702600 TROPIAC U SCHOOL DIST 07500026000 PLEASANT HILL C U SCH DIST 0750002600 PLEASANT HILL C U SCH DIST 0750102600 WINCHESTER C U SCH DIST 0750102600 WINCHESTER C U SCH DIST 08660102600 WINCHESTER C U SCH DIST 08660102600 Z ALT SCH-WORGAN C U SCHOOL 0000000002 ALT SCH-WORGAN C U SCHOOL	DOL DISTRICT 172	ADAMS	Unit	6,053.80	978,010,966.00	85,086,132.73	14,054.99	11.49	11.49	69,558.16		0.34 2,058	.29 46.62	6 46.62%	39,667,155.07	18,062,275.06	16,979,168.67	74,708,598.8
100906402600 VIRGINIA C U SCH DIST 64 100925202600 AC CENTRAL CUSD 262 08095022600 FRANKLIN C U SCHOOL DIST 10890502600 FRANKLIN C U SCHOOL DIST 08905022600 FRANKLIN C U SCHOOL DIST 10890502600 FRANKLIN C U SCHOOL DIST 10890502600 FRANKLIN C U SCHOOL DIST 10890502600 FRANKIN C U SCHOOL DIST 10750602600 PLEAAMT HILL C U SCH DIST 10750602600 PIKELMAD C U SCH DIST 10 10750602600 PIKELMAD C U SCH DIST 11 10750602600 PIKELMAD C U SCH DIST 11 107501220260 WESTERN C USD 12 08600122600 WINCHESTRE C U SCH DIST 11 08600122600 LAT SCH -BONC/FERNENIAM 0.11 CL AL SCH -BONC/FERNENIAM LAT SCH -BONC/FERNENIAM	NTY C U SCH DIST 1	BROWN	Unit	638.70	113,518,819.00	8,498,720.37	13,306.27	13.35	13.35	8,526.64		1.61 1,028			4,863,817.66	484,540.24	2,368,614.95	7,716,972.8
00926202600 A C ECHTRAL CUSD 262 06900102600 FRANKLIN C U SCHOOL DIST 06900622600 WARER/CU SCHOOL DIST 06901022600 MEREDDSIA-CHAMBERSBUR 06901702600 INTROIA CU SCHOOL DISTR 069017022600 IACKSANVILLE SCHOOL DIST 07500402260 GRIGSVILLE-SCHOOL DIST 07500402600 PIKELNHO CU SCH DIST 075010402600 PIKELNHO CU SCH DIST 075010202600 WINCHESTER CU SCH DIST 075010202600 WINCHESTER CU SCH DIST 08600102600 WINCHESTER CU SCH DIST 08600102600 SALTSCH-MORGAN CU SCHOOL 0000000002 ALT SCH-MONG/FFINGHAM		CASS	Unit	1,338.75	67,359,026.00	21,894,878.65	16,354.71	3.07	3.07	4,109.96		1.18 108,679			2,139,129.64	1,005,483.63	12,333,932.63	15,478,545.9
108900102600 FRANKLIN C U SCHOOL DIST 10890102600 MAYERLY C U SCHOOL DIST 10890602600 MEREDCSIA-CHAMBERSBUR 10890102600 MEREDCSIA-CHAMBERSBUR 10890102600 MEREDCSIA-CHAMBERSBUR 10890102600 MEREDCSIA-CHAMBERSBUR 109501022600 PLEAAMT HILL C U SCHODL DIST 107500402600 PLEAAMT HILL C U SCH DIST 107501020600 PIKELMAD C U SCH DIST 10 107501202600 WINCHESTER C U SCH 08600102600 WINCHESTER C U SCH DIST 11 08600102600 WINCHESTER C U SCH DIST 11 08600102600 WINCHESTER C U SCH DIST 11 08600102600 WINCHESTER F U SCH DIST 11 08600102600 <td< td=""><td></td><td>CASS</td><td>Unit</td><td>293.12</td><td>45,628,975.00</td><td>3,870,580.73</td><td>13,204.76</td><td>11.78</td><td>11.78</td><td>3,452.95</td><td></td><td>0.09 26</td><td></td><td></td><td>1,868,716.37</td><td>310,115.34</td><td>775,312.38</td><td>2,954,144.0</td></td<>		CASS	Unit	293.12	45,628,975.00	3,870,580.73	13,204.76	11.78	11.78	3,452.95		0.09 26			1,868,716.37	310,115.34	775,312.38	2,954,144.0
0.65900602600 WAVERLY C U SCHOOL DIST 6 0.690102600 MRRDDSA-CHAMBERSBURG 0.6901102601 MRRDDSA-CHAMBERSBURG 0.6901702600 MRRDDSM-CHAMBERSBURG 0.6901702600 JACKSONVILLE SCHOOL DISTR 0.7050042060 GRIGGSVILLE-PERRY C U SCH 0.7500402600 GRIGGSVILLE-PERRY C U SCH 0.7500402600 JRELRAND C U SCH DIST 10 0.7500402600 WINCHESTER C U SCH 0.7500402600 WINCHESTER C U SCH DIST 10 0.8650022600 WINCHESTER C U SCH DIST 11 0.8650022600 ALT SCH -BONG/FEHNGHAM		CASS	Unit	341.13	63,074,311.00	4,626,779.07	13,563.09	13.63	13.63	4,649.60		2.40 818			2,721,008.77	227,986.77	1,354,739.06	4,303,734.6
0.6901102600 MREBDOSIA-CHAMBERSBURG 0.6902702600 TRIOPIA C U SCHOOL DISTRICIONO 0.6902702600 TRIOPIA C U SCHOOL DISTRICIONO 0.69021702200 PLEASANT HILL C U SCH DISTRICIONO 0.7500402500 PLEASANT HILL C U SCH DISTRICIONO 0.7500402500 PIELASANT HILL C U SCH DISTRICIONO 0.750102600 PIELANANC U SCH DIST 10 0.8600102600 WINCHESTER C U SCH DIST 1 0.8600102600 SCHT-MORGAN C U SCH DIST 1 0.8600102600 SCHT-MORGAN C U SCH DIST 1 0.8600202600 SCHT-FHOREHAMANER C U SCH DIST 1		MORGAN	Unit	270.46	60,973,382.00	3,520,498.92	13,016.70	17.31	17.31	4,681.66		7.35 7,397			2,724,162.06	297,781.68	519,288.99	3,541,232.7
105902702600 TRIOPIA C U SCHOOL DISTRIC 106911702700 JACKSONVILE SCHOOL DIST 107500302600 PJEASANT HILL U SCH DIST 107500402600 GRIGSGVILEPERRY C U SCH 107501020600 PIELANAT HILL U SCH DIST 107501020600 WIESTERN C U SCH 107501020600 WIESTERN C U SCH 108600102600 WICHESTER C U SCH DIST 00000000020 ALTSCH-RMORGAN C U SCH DIST 108600202600 SCOTT-MORGAN C U SCH DIST 108600202601 ALTSCH-RMORGAN C U SCH DIST		MORGAN MORGAN	Unit	331.05 183.25	55,966,667.00	4,477,194.38	13,524.22 14,027.32	12.5 10.29	12.5 10.29	4,138.12 1.885.64		0.17 56 3.20 586			2,346,049.85	557,475.39 3,194,117,86	1,000,268.41	3,903,793.6
105911702200 JACKSONVILLE SCHOOL DST0 107500302600 PLEASANT HILL U SCH DIST 107500402600 PLEASANT HILL U SCH DIST 10750102600 PIKELAND C U SCH DIST 10750102600 PIKELAND C U SCH DIST 10750102600 PIKELAND C U SCH DIST 10750102600 WISTERN CUSD 12 108600102600 KOTT-MORGAN C U SCH DIST 103000000002 LATSCH-BRON/EFINGHAMAN		MORGAN	Unit	183.25	26,469,615.00 58,516,017.00	2,570,507.49 4,729,277.90	14,027.32	10.29	10.29	4,515.05		3.20 586			1,024,347.23 2.443.144.96	3,194,117.86 368,148.35	343,310.57 1,060,491.22	4,561,775.6
107500302600 PLEASANT HILL C U SCH DIST 107500402600 GRIGGSVILLE-PERRY C U SCH 10750102600 PKELAND C U SCH DIST 10 107501202600 WESTERN CUSD 12 108600102600 WINCHESTER C U SCH DIST 1 08600202600 SCOTT-MORGAN C U SCH ODIST 1 030000000002 ALT SCH BOND/EFTINGHAM		MORGAN	Unit	3.005.87	432,779,701.00	42.539.554.42	14,152,16	12.37	12.37	30,569.69		3.64 10.941			2,443,144.96	6,811,323.08	11.223.485.54	34.701.806.0
107500402600 GRIGGSVILLE-PERRY C U SCH 107501002600 PIKELAND C U SCH DIST 10 107501202600 WESTERN CUSD 12 1086001202600 WINCHESTER C U SCH DIST 11 108600202600 SCOTT-MORGAN C U SCH DIST 11 300000000092 ALT SCH-BOND/EFFINGHAM,		PIKE	Unit	338.25	33,625,358.00	4,521,939,27	13.368.63	7.43	7.43	2,513.19		1.62 7.312			1,139,528.69	675,075.39	1,311,943.32	3,126,547,4
107501002600 PIKELAND C U SCH DIST 10 107501202600 WESTERN CUSD 12 108600102600 WINCHESTER C U SCH DIST 1 108600202600 SCOTT-MORGAN C U SCH DIST 3 30000000002 ALT SCH-BOND/EFFINGHAM,		PIKE	Unit	315.63	48,950,287.00	4,361,727.81	13,819.11	11.22	11.22	3,541.36		0.73 230			1,966,266.89	351,005.59	1,693,508.21	4,010,780.6
107501202600 WESTERN CUSD 12 108600102600 WINCHESTER C U SCH DIST 1 108600202600 SCOTT-MORGAN C U SCHOOI 300000000092 ALT SCH-BOND/EFFINGHAM,		PIKE	Unit	1.084.45	139.125.971.00	15,068,262.41	13,894,84	9.23	9.23	10.009.47		8.12 8.805			5,138,277,48	719,077.83	5,719,676.64	11.577.031.9
108600102600 WINCHESTER C U SCH DIST 1 108600202600 SCOTT-MORGAN C U SCHOOI 300000000092 ALT SCH-BOND/EFFINGHAM,		PIKE	Unit	458.38	67,073,829.00	6,353,138.76	13,859.98	10.55	10.55	4,835.90		2.34 1,072			2,623,846.30	375,605.85	2,248,692.55	5,248,144.7
30000000092 ALT SCH-BOND/EFFINGHAM		SCOTT	Unit	541.36	65,495,927.00	7,345,713.49	13,568.99	8.91	8.91	4,823.51	1	0.04 5,435			2,382,214.88	480,573.27	2,971,419.19	5,834,207.3
	AN C U SCHOOL DIST 2	SCOTT	Unit	183.43	26,740,896.00	2,518,227.09	13,728.54	10.61	10.61	1,946.19		2.16 396	.20 41.63	6 41.63%	1,048,337.93	293,852.11	1,011,935.02	2,354,125.0
30000000093 SAFE SCH-BOND/EFFINGHAM	D/EFFINGHAM/FAYETTE RO	FAYETTE	Regional	103.99		1,523,139.90	14,646.98	0	0			-	- 0.00	6 10.00%	152,313.99		775,505.23	927,819.2
		FAYETTE	Regional	38.00	-	479,223.79	12,611.15	0	0	-		-	0.00		47,922.37		436,272.42	484,194.7
300300102600 MULBERRY GROVE C U SCH D		BOND	Unit	330.79	40,854,408.00	4,622,490.17	13,974.09	8.83	8.83	2,920.87		0.56 3,493			1,480,121.35	247,019.62	2,268,575.68	3,995,716.6
300300202600 BOND CO C U SCHOOL DIST 2	SCHOOL DIST 2	BOND	Unit	1,581.05	194,746,835.00	21,821,375.86	13,801.82	8.92	8.92	14,102.96		9.98 15,778	.87 32.49	6 32.49%	7,089,765.01	1,333,293.17	8,403,008.33	16,826,066.5
												-	-					-
District Results Summary	ts Summary 🛛 🔒 Base Ca	alc 🔒 Control V	/ariables	Core Investments	🔒 Per Student Investmen	Addition	al Investments	🔒 Local Capa	city Target	🔒 Tier \$	ENROLL-ALL	ENROLL- LOW INCOME	ENROLL - LI	ROE 🔒 R	OE-LI Data 🛛 🔒 ENR	DLL - EL 🔒 REG	GION FACTOR	ADJUSTED OTR



105C 2. Dele	ermining Local Capacity Target						The EAV for calculating Real Receipts does not account for PTELL adjusted EAV.	View Your Adjusted OTR Calculation			Adjusted if Real Receipts > Local Capacity Target	These amounts are fixed at FY 17 values and will not change.			
District ID	District Name	ty Target)	2022 CPPRT	Base Funding Minimum (Gross FY 23 Distributions)	Preliminary Resources	Preliminary % of Adequacy	Adjusted EAV For Real Receipts Calculation (3 yr avg or last year if 10%+ decline)	2021 Adjusted OTR	Calculated Local Revenue (Real Receipts)	Calculated Real Receipts Adjustment	Final Adjusted LCT	FY 17 SGSA	Adjusted Base Funding Minimum	Final Resources	Final Percent of Adequacy
10000000092	ALT SCH-ADAMS/PIKE ROE (Was 46)	46,455.40	-	331,463.73	377,919.13	81%		0.000000	-		46,455.40	·	331,463.73	377,919.13	81%
	SAFE SCH-ADAMS/PIKE ROE	92,185.06		675,848.55	768,033.61	83%		0.000000			92,185.06	-	675,848.55	768,033.61	
0100100102600	PAYSON COMM UNIT SCHOOL DIST 1	31,715.52	142,788.08	2,381,625.07	5,156,128.67	80%	67,547,660.00	0.038410	2,594,498.86	-	2,631,715.52	160,862.00	2,348,972.27	5,123,475.87	79%
0100100202600	LIBERTY COMM UNIT SCHOOL DIST 2	.53,647.21	231,352.98	2,381,784.19	5,766,784.38	77%	80,220,865.00	0.035456	2,844,335.05	-	3,153,647.21	84,755.11	2,361,982.81	5,746,983.00	76%
0100100302600	CAMP POINT C U SCHOOL DIST 3	45,534.28	433,019.60	3,633,559.92	8,812,113.80	82%	119,013,181.00	0.032891	3,914,414.93	-	4,745,534.28	308,347.86	3,577,147.11	8,755,700.99	81%
	COMMUNITY UNIT SCHOOL DIST 4	79,417.91	266,647.10	2,777,896.51	6,723,961.52	80%	92,487,250.00	0.040537	3,749,174.15	30,455.57	3,709,873.48	123,165.04	2,753,000.63	6,729,521.21	
	QUINCY SCHOOL DISTRICT 172	67,155.07	18,062,275.06	16,979,168.67	74,708,598.80	88%	,	0.030758	30,081,759.09	-	39,667,155.07	4,910,463.22	16,380,263.80	74,109,693.93	
	BROWN COUNTY C U SCH DIST 1	63,817.66	484,540.24	2,368,614.95	7,716,972.85	91%	113,518,819.00	0.042670	4,843,813.95		4,863,817.66	264,843.88	2,344,253.51	7,692,611.41	91%
	BEARDSTOWN C U SCH DIST 15 VIRGINIA C U SCH DIST 64	.39,129.64	1,005,483.63	12,333,932.63	15,478,545.90	71%		0.039601	2,667,451.10	51,617.00 171,807.20	2,190,746.64	1,145,714.15 125,733.61	11,998,179.08 745,542.45	15,194,409.35	69%
		21,008.77	310,115.34 227,986.77	775,312.38	2,954,144.09	93%	45,628,975.00	0.048754 0.047441	2,224,572.23 2,992,283.15		2,040,523.57		1,347,266.92	3,096,181.36	
	A C CENTRAL CUSD 262 FRANKLIN C U SCHOOL DISTRICT 1	21,008.77	227,986.77	1,354,739.06	4,303,734.60 3,541,232.73	93%	63,074,311.00 73,391,934.00	0.036926	2,992,283.15	159,536.46	2,880,545.23 2,724,162.06	107,019.12 72,960.05	1,347,266.92	4,455,798.92 3,541,232.73	96%
	WAVERLY C U SCHOOL DIST 6	46,049.85	557,475.39	1,000,268.41	3,903,793.65	87%	59,574,463.00	0.039284	2,340,329.16		2,346,049.85	141,150.18	982,191.10	3,885,716.34	87%
	MEREDOSIA-CHAMBERSBURG CUSD 11)24,347.23	3,194,117.86	343,310.57	4,561,775.66	100%	26,469,615.00	0.049811	1,318,477.99	117,211.10	1,141,558.33	203,552.22	343,310.57	4,678,986.76	182%
	TRIOPIA C U SCHOOL DISTRICT 27	43,144.96	368,148.35	1,060,491.22	3,871,784.53	82%	58,516,017.00		2,532,643.43	46,234.90	2,489,379.86	64,450.59	1,048,805.30	3,906,333.51	83%
	JACKSONVILLE SCHOOL DIST 117	66,997.42	6,811,323.08	11,223,485.54	34,701,806.04	82%	432,779,701.00	0.046447	20,101,362.05	1,345,584.06	18,012,581.48	2,926,745.82	10,684,243.94	35,508,148.50	83%
	PLEASANT HILL C U SCH DIST 3	.39,528.69	675,075.39	1,311,943.32	3,126,547.40	69%	33,625,358.00	0.037333	1,255,332.12	29,182.46	1,168,711.15	118,972.83	1,275,230.37	3,119,016.91	
0107500402600	GRIGGSVILLE-PERRY C U SCH DIST 4	66,266.89	351,005.59	1,693,508.21	4,010,780.69	92%	48,950,287.00	0.040109	1,963,347.06	-	1,966,266.89	258,144.60	1,672,737.74	3,990,010.22	91%
0107501002600	PIKELAND C U SCH DIST 10	.38,277.48	719,077.83	5,719,676.64	11,577,031.95	77%	139,125,971.00	0.033061	4,599,588.07	-	5,138,277.48	679,582.87	5,562,221.16	11,419,576.47	76%
0107501202600	WESTERN CUSD 12	23,846.30	375,605.85	2,248,692.55	5,248,144.70	83%	67,073,829.00	0.042285	2,836,183.32	87,695.18	2,711,541.48	374,542.77	2,183,548.76	5,270,696.09	83%
0108600102600	WINCHESTER C U SCH DIST 1	82,214.88	480,573.27	2,971,419.19	5,834,207.34	79%	65,495,927.00	0.033526	2,195,790.25		2,382,214.88	224,818.36	2,925,158.96	5,787,947.11	79%
0108600202600	SCOTT-MORGAN C U SCHOOL DIST 2	48,337.93	293,852.11	1,011,935.02	2,354,125.06	93%	26,740,896.00	0.042100	1,125,794.39	32,245.12	1,080,583.05	166,934.81	1,001,056.59	2,375,491.75	94%
	ALT SCH-BOND/EFFINGHAM/FAYETTE RO	.52,313.99	-	775,505.23	927,819.22	61%	-	0.000000	-	-	152,313.99	-	775,505.23	927,819.22	
	SAFE SCH-BOND/EFFINGHAM/FAYETTE R	47,922.37		436,272.42	484,194.79	100%		0.000000			47,922.37		436,272.42	484,194.79	
	MULBERRY GROVE C U SCH DIST 1	80,121.35	247,019.62	2,268,575.68	3,995,716.65	86%	40,854,408.00	0.024417	997,542.08	-	1,480,121.35	182,117.48	2,243,881.97	3,971,022.94	
	BOND CO C U SCHOOL DIST 2	89,765.01	1,333,293.17	8,403,008.33	16,826,066.51	77%	194,746,835.00	0.037959	7,392,414.58	98,330.84	7,188,095.85	686,078.61	8,245,952.47	16,767,341.49	77%
	MORRISONVILLE C U SCH DIST 1	95,733.94	264,998.45	785,336.70	3,346,069.09	89%	52,740,600.00	0.043632	2,301,162.03	3,330.67	2,299,064.61	112,180.98	773,482.74	3,337,545.80	
	TAYLORVILLE C U SCH DIST 3 EDINBURG C U SCH DIST 4	'92,808.87 87,668.76	1,953,377.39 344.012.83	8,650,203.30 578,876.13	23,396,389.56 2.810.557.72	78%	328,555,714.00	0.036540	12,005,360.07	-	12,792,808.87 1.887,668.76	1,593,448.65	8,294,420.09	23,040,606.35	76%
	PANA COMM UNIT SCHOOL DIST 8	65,460.46	1,053,021.42	7,164,851.26	12,483,333.14	78%	51,902,571.00 123,951,053.00	0.035306	1,832,477.36 4,786,345.12	139,024.11	4,404,484.57	70,951.00 1,263,117.38	573,727.80 6,888,369.80	2,805,409.39 12,345,875.79	93%
	SOUTH FORK SCHOOL DISTRICT 14	23,951.69	1,053,021.42	2,039,468.62	2,839,884.13	78%		0.038815	4,786,345.12	27,298.95	651,250.64	260,237.87	1,968,744.24	2,796,458.70	77%
	ALTAMONT COMM UNIT SCH DIST 10	47,237,58	356,203.07	3,552,602.03	7,256,042.68	73%			2.717.596.39	21,298.95	3.347.237.58	406,994.53	3.456.343.24	7,159,783.89	
	BEECHER CITY C U SCHOOL DIST 20	15,531.98	585,846.87	600,628.40	4,502,007.25	100%	74,217,262.00	0.030272	2,399,280.80		3,315,531.98	208,897.52	600,628.40	4,502,007.25	106%
	DIETERICH COMM UNIT SCH DIST 20	54,938.30	306,562.30	2,897,744.57	4,859,245.17	66%	50,223,969.00	0.030368	1,525,206.51		1,654,938.30	88,101.44	2,867,924.69	4,829,425.29	
	EFFINGHAM COMM UNIT SCH DIST 40	53,231.48	2,405,550.65	6,393,735.89	30,252,518.02	95%	484,641,118.00	0.030057	14,566,615.76		21,453,231.48	1,382,933.68	6,322,284.56	30,181,066.69	95%
0302505002600	TEUTOPOLIS C U SCHOOL DIST 50	49,334.28	589,789.46	3,325,385.85	10,464,509.59	79%	158,829,615.00		4,896,367.60	-	6,549,334.28	46,029.30	3,315,702.73	10,454,826.47	
0302620102600	BROWNSTOWN C U SCH DIST 201	18,743.25	324,546.62	2,435,781.36	3,579,071.23	69%	26,452,302.00	0.030018	794,042.55	-	818,743.25	196,211.32	2,375,347.46	3,518,637.33	68%
	ST ELMO C U SCHOOL DIST 202	.79,910.43	1,027,001.86	2,417,145.22	4,624,057.51	83%		0.031352	1,139,575.59	-	1,179,910.43	255,935.44	2,373,145.47	4,580,057.76	82%
1303530303500	VANDALIA CILICH DIST 202	71 221 97	063 030 66	0 210 561 15	12 753 023 99	7/102	133 634 690 00	0 021267	/ 101 /19 09		/ /71 221 07	905 766 77	0 002 246 07	13 516 617 90	77%
		Capacity Target	🔒 Tier \$	ENROLL-ALL	ENROLL- LOW IN	COME 🔒 E	ENROLL - LI - ROE	ROE-LI Dat	a 🔒 ENROLL - E	L A REGION FAC	CTOR 🔒 ADJUS	TED OTR 🔒 ADJU	JSTED_EAV	CALC 🔒 PTELL EAV C	
sboA(525												ANNUAL		
													CONF	ERENCE	Y

Tier Distribution

Each district is assigned to a Tier based on how close it is to its Adequacy Target

Tier	% of New Funding	Adequacy Level
Tier 1	50%	<=65%
Tier 2*	49% (*includes Tier 1 districts)	90%
Tier 3	0.9%	100%
Tier 4	0.1%	>100%



Other Provisions

• Mandate Relief

- Allows a school board to determine the frequency of PE as long as it is a minimum of 3 days per 5-day week. Allows districts to exempt on a case-by-case basis 7th 12th grade students who participate in sports.
- Allows districts to contract with a third party for Driver's Education.
- Provides a "streamlined" process for mandate waivers.

• Minimum Funding Level

The minimum amount of funds to be appropriated and maintain the allocations across all four Tiers is \$350m. Up to \$50m of that minimum may be applied to the Property Tax Relief Fund. If the Minimum Funding Level is not reached annually, Tier 1 allocation rate changes according to a formula and all resources are directed to Tier 1.

• No More Individual Ed Fund Tax Rate Limit for PTELL Districts

Eliminates the individual education fund tax rate limit for districts under PTELL as long as the aggregate limiting rate is not exceeded.



Other Provisions

• Property Tax Relief Fund

A mechanism for high tax districts to receive grants to lower their property taxes. Eligible districts must apply for Property Tax Relief grants and grants will be awarded in order of unit equivalent tax rate, starting with eligible districts with the highest unit equivalent tax rate. For unit districts, the tax rate is unaltered. For elementary districts, the tax rate is multiplied by a factor of 13/9. For high school districts, the tax rate is multiplied by a factor of 13/9. For high school districts, the tax rate is multiplied by a factor of 13/9. For high school districts, the tax rate is multiplied by a factor of 13/9. For high school districts, the tax rate is multiplied by a factor of 13/9. For high school districts, the tax rate is multiplied by a factor of 13/9. For high school districts, the tax rate is multiplied by a factor of 13/9. For high school districts, the tax rate is multiplied by a factor of 13/9. For high school districts, the tax rate is multiplied by a factor of 13/9. For high school districts, the tax rate is multiplied by a factor of 13/9. For high school districts, the tax rate is multiplied by a factor of 13/9. For high school districts, the tax rate is multiplied by a factor of 13/9. For high school districts, the tax rate is multiplied by a factor of 13/9. For high school districts, the tax rate is multiplied by a factor of 13/9. For high school districts, the tax rate is multiplied by a factor of 13/9. For high school districts, the tax rate is multiplied by a factor of 13/9. For high school districts, the tax rate is multiplied by a factor of 13/9. For high school districts, the tax rate is multiplied by a factor of 13/9. For high school districts, the tax rate is multiplied by a factor of 13/9. For high school districts, the tax rate is multiplied by a factor of 13/9. For high school districts, the tax rate is multiplied by a factor of 13/9. For high school districts, the tax rate is multiplied by a factor of 13/9. For high school districts, tax rate is multiplied by a factor of

Voter Initiated Referendum to Lower Levy*

Allows 10% of voters in districts above 110% of adequacy to petition for a referendum to reduce taxes for educational purposes up to 10%. Petition must be filed at least 6 months before the consolidated election. Referendum is only in odd number years at the consolidated election in April. May not be repeated until after two future consolidated elections (effectively once every 6 years).

Tax Credit/Scholarship Program*

Creates a 75% tax credit for individuals who contribute to a qualified not-for-profit organization. Scholarships are for students attending private schools and various bands of poverty impact the amount of award. Scholarship resources are given to the school and the school develops the scholarship program within the guidelines of the law.



District Transparency Requirements

• Annual Spending Plan

- Submitted by the end of September as part of the annual budget process
- Identify how funds will be allocated for
 - Low Income
 - Special Education
 - English Learners

(Note: Funds from the BFM and EBM distribution for these three areas must be expended for these functions)

PURSUING YOUR PURPOSE

- How funds will contribute to student growth (ESSA)
- $_{\odot}~$ How funds will contribute to ISBE education goals
- School Report Card

#iasboAC25

- $_{\odot}$ $\,$ The following data will be reported on the school report card
 - Final % of Adequacy
 - Local Capacity Target (%)
 - Real Receipts (%)



What Has Changed

- Significant increases in funding for some school districts
- Potential for tax DECREASE referendums
- Increased reporting

What Hasn't Changed

- The State's financial challenges. Watch for:
 - $\circ \quad \text{Property tax freeze proposals}$
 - Pension reform including cost shifts
 - \circ $\,$ Delays in distribution of remaining categorical funds $\,$
- Dramatic differences in available resources remain



Federal Revenues



Federal Programs

	2022 ISBE Budget (millions)	
Vocational Programs	66.0	
Free & Reduced Lunch	1,062.5	
Special Ed (IDEA)	996.4	
NCLB (Title)	1,606.4	Reimbursable Bas
ESSER	8,021.1	
Others	185.4	
Total Federal Through ISBE	11,937.8	



What to Expect with Federal Revenue

- Recordkeeping and documentation
- Reporting
- Audits
- Monitoring Visits



How Revenues Are Coded

FOREWORD	ii
CHAPTER I	
INTRODUCTION	
PURPOSES OF THE MANUAL	
USE OF THE MANUAL	
FUND ACCOUNTING	
BALANCE SHEET ACCOUNTING	
REVENUE ACCOUNTING	
EXPENDITURE ACCOUNTING	
PRINCIPLES OF COST IDENTIFICATION	
CHAPTER II	
ACCOUNT CLASSIFICATION SUMMARY	
TABLE 1 BALANCE SHEET ACCOUNT SUMMARY	
TABLE 2 REVENUE CLASSIFICATION SUMMARY	
TABLE 3 EXPENDITURE CLASSIFICATIONS SUMMARY	1
CHAPTER III	2
DEFINITION AND EXPLANATION OF FUNDS AND ACCOUNTS	
TABLE A EXPLANATION OF FUNDS	
TABLE B DEFINITIONS OF BALANCE SHEET ACCOUNTS	
TABLE C DEFINITIONS OF REVENUE CLASSIFICATIONS	
TABLE D DEFINITIONS OF EXPENDITURE DIMENSIONS	
APPENDIX A SUPPLIES AND EQUIPMENT	
APPENDIX B FIXED ASSET ACCOUNTING	
APPENDIX C GENERAL LONG-TERM DEBT ACCOUNTING	
APPENDIX D CODING FINANCIAL TRANSACTIONS	
APPENDIX E THE PROCESS OF ACCOUNTING APPENDIX F CASH BASIS VERSUS MODIFIED ACCRUAL BASIS OF ACCOUNTING	
APPENDIX F CASH BASIS VERSUS MODIFIED ACCRUAL BASIS OF ACCOUNTING APPENDIX G REVOLVING/IMPREST FUND	
APPENDIX G REVOLVING/IMPRESTFOND	
APPENDIX H PETTY CASH FUND	
APPENDIX I ACCOUNTING FOR CLAIMS AND JODGMENTS	
APPENDIX K JOINT AGREEMENT ACCOUNTING	11

#iasboAC25

TARLE OF CONTENT

- Formerly known as the IL Program Accounting Manual (IPAM) for Local Education Agencies (LEAs)
 - -<u>www.isbe.net</u> (Finance, Budgets & Funding)



FINANCE, BUDGETS & FUNDING

School Finance

- Regional Financial Consultants
- Financial Oversight Panels & School Finance Authorities
- Forms / Applications
- Current Publications / Reports
- Archive Publications / Reports

RESOURCES

• Evidence-Based Funding Spending Plan

QUICK LINKS

 Part 100 Requirements for Accounting, Budgeting, Financial Reporting, and Auditing





PURSUING YOUR PURPOSE with

• Local – Source Codes 1000's

Description: Enter Whole Numbers Only	Acct #	(10) Educational	(20) Operations & Maintenance	(30) Debt Service	(40) Transportation	(50) Municipal Retirement/ Social Security	(60) Capital Projects	(70) Working Cash	(80) Tort	(90) Fire Prevention & Safety
RECEIPTS/REVENUES FROM LOCAL SOURCES (1000)										
AD VALOREM TAXES LEVIED BY LOCAL EDUCATION AGENCY	1100									
Designated Purposes Levies 11 (1110-1120)	-			('	′	<u> </u>	/	[]		
Leasing Purposes Levy ¹²	1130									
Special Education Purposes Levy	1140		()		′	′	· · · · · · · · · · · · · · · · · · ·			
FICA and Medicare Only Levies	1150					[]				
Area Vocational Construction Purposes Levy	1160			('			· · · · · · · · · · · · · · · · · · ·			
Summer School Purposes Levy	1170	<u> </u>								
Other Tax Levies (Describe & Itemize)	1190	!		·′	/	<u> </u>	/	· · · · · · · · · · · · · · · · · · ·		
Total Ad Valorem Taxes Levied by District		0	0	0	0	0	0	0	0	0
PAYMENTS IN LIEU OF TAXES	1200									
Mobile Home Privilege Tax	1210	1		('	′	<u> </u>	/	[]		
Payments from Local Housing Authority	1220	//		('	′	<u> </u>	/	[]		
Corporate Personal Property Replacement Taxes ¹³	1230	()	(('	/	<u> </u>	<u> </u> '	('	(
Other Payments in Lieu of Taxes (Describe & Itemize)	1290	!		'	/	<u> </u>	/	· · · · · · · · · · · · · · · · · · ·		
Total Payments in Lieu of Taxes		0	0	0	0	0	0	0	0	0
	4	/ · · · · · · · · · · · · · · · · · · ·	()	1	1	1	A	/ / /		A



-Local Property Taxes -Student Fees -Corporate Personal Property Replacement Taxes (CPPRT) -Other Local Revenues

EARNINGS ON INVESTMENTS	1500	
Interest on Investments	1510	
Gain or Loss on Sale of Investments	1520	-
Total Earnings on Investments		0
FOOD SERVICE	1600	
Sales to Pupils - Lunch	1611	
Sales to Pupils - Breakfast	1612	
Sales to Pupils - A la Carte	1613	
Sales to Pupils - Other <i>(Describe & Remize)</i>	1614	
Sales to Adults	1620	
Other Food Service <i>(Describe & Itemize)</i>	1690	
Total Food Service		0
DISTRICT/SCHOOL ACTIVITY INCOME	1700	
Admissions - Athletic	1711	
Admissions - Other	1719	
Fees	1720	
Book Store Sales	1730	
Other District/School Activity Revenue (Describe & Itemize)	1790	
Student Activity Fund Revenues	1799	
Total District/School Activity Income (without Student	Activit	0
Total District/School Activity Income (with Student Ac	tivity F	0
TEXTBOOK INCOME	1800	
Textbook Rentals - Regular Textbooks	1811	
Textbook Rentals - Summer School Textbooks	1812	
Textbook Rentals - Adult/Continuing Education Textbooks	1813	
Textbook Rentals - Other <i>(Describe & Itemize)</i>	1819	
Textbook Sales - Regular Textbooks	1821	
Textbook Sales - Summer School	1822	
Textbook Sales - Adult/Continuing Education	1823	
Textbook Sales - Other <i>(Describe & Itemize)</i>	1829	
Other Textbook Income <i>(Describe & Remize)</i>	1890	
Total Textbooks		0
OTHER REVENUE FROM LOCAL SOURCES	1900	
Rentals	1910	
Contributions and Donations from Private Sources	1920	
Impact Fees from Municipal or County Governments	1930	
Services Provided Other Districts	1940	
Refund of Prior Years' Expenditures	1950	
Payments of Surplus Moneys from TIF Districts	1960	
Drivers' Education Fees	1970	
Proceeds from Vendors' Contracts	1980	
School Facility Occupation Tax Proceeds	1983	
Payment from Other Districts	1991	
Sale of Vocational Projects	1992	
Other Local Fees <i>(Describe & Itemize)</i>	1993	
Other Local Revenues <i>(Describe & Itemize)</i>	1999	

PURSUING YOUR PURPOSE we





#iasboAC25

• State – Source Codes 3000's

Evidence-Based Funding(EBF) State-Funded Grants Driver Education State Breakfast/Lunch Programs Transportation Programs

#iasboAC25

Evidence Based Funding Formula (Section 18-8.15)	3001		
Reorganization Incentives (Accounts 3005-3021)	3005		
Fast Growth District Grants	3030		
Other Unrestricted Grants-In-Aid From State Sources <i>(Describe &</i>	3099		
kemize)			
Total Unrestricted Grants-In-Aid		0	0
RESTRICTED GRANTS-IN-AID (3100-3900)			
SPECIAL EDUCATION			
Special Education - Private Facility Tuition	3100		
Special Education - Funding for Children Requiring Sp Ed Services	3105		
Special Education - Personnel	3110		
Special Education - Orphanage - Individual	3120		
Special Education - Orphanage - Summer Individual	3130		
Special Education - Summer School	3145		
Special Education - Other <i>(Describe & Itemize)</i>	3199		
Total Special Education		0	0
•			
CAREER AND TECHNICAL EDUCATION (CTE)	0000		
CTE - Technical Education - Tech Prep	3200		
CTE - Secondary Program Improvement (CTEI)	3220		
CTE - WECEP	3225		
CTE - Agriculture Education	3235		
CTE - Instructor Practicum	3240		
CTE - Student Organizations	3270		
CTE - Other <i>(Describe & Itemize)</i>	3299		
Total Career and Technical Education		0	0
BILINGUAL EDUCATION			
Bilingual Education - Downstate - TPI and TBE	3305		
Bilingual Education - Downstate - Transitional Bilingual Education	3310		
Total Bilingual Education		0	
State Free Lunch & Breakfast	3360		
School Breakfast Initiative	3365		
Driver Education	3370		
Adult Education (from ICCB)	3410		
Adult Education - Other <i>(Describe & Itemize)</i>	3499		
TRANSPORTATION			
Transportation - Regular and Vocational	3500		
Transportation - Special Education	3510		
Transportation - Other <i>(Describe & Itemize)</i>	3599		
Total Transportation		0	0
Learning Improvement - Change Grants	3610		
Scientific Literacy	3660		
Truant Alternative/Optional Education	3695		
Early Childhood - Block Grant	3705		
Chicago General Education Block Grant	3766		
Chicago Educational Services Block Grant	3767		
School Safety & Educational Improvement Block Grant	3775		
Technology - Technology for Success	3780		
State Charter Schools	3815		
Extended Learning Opportunities - Summer Bridges	3825		
Infrastructure Improvements - Planning/Construction	3920		
School Infrastructure - Maintenance Projects	3925		
ochoon mastructure - Maintenance Projects	3323		





PURSUING YOUR PURPOSE with

• Federal – Source Codes 4000's

Grant Accountability & Transparency Act (GATA) This required to be completed for all federal grants
National School Lunch Program
Every Student Succeeds Act (ESSA)
Title I (low income) ,Title II (teacher quality), Title III and Title IV
Individuals with Disabilities Education Act (IDEA)
IDEA Flow Through and IDEA Preschool
ESSER I, II, and III



• Federal – Source Codes 4000's

#iasboAC25

FOOD SERVICE	
Breakfast Start-Up Expansion	4200
National School Lunch Program	4210
Special Milk Program	4215
School Breakfast Program	4220
Summer Food Service Admin/Program	4225
Child and Adult Care Food Program	4226
Fresh Fruit and Vegetables	4240
Food Service - Other <i>(Describe & Itemize)</i>	4299
Total Food Service	
TITLE I	
Title I - Low Income	4300
Title I - Low Income - Neglected, Private	4305
Title I - Migrant Education	4340
Title I - Other <i>(Describe & Itemize)</i>	4399
Total Title I	
TITLE IV	
Title IV - Student Support & Academic Enrichment Grant	4400
Title IV - Part A - Student Support & Academic Enrichment Grants	4.445
Safe and Drug Free Schools	4415
Title IV - 21st Century	4421
Title IV - Other <i>(Describe & Itemize)</i>	4499
Total Title IV	
FEDERAL - SPECIAL EDUCATION	
Federal Special Education - Preschool Flow-Through	4600
Federal Special Education - Preschool Discretionary	4605
Federal Special Education - IDEA Flow Through	4620
Federal Special Education - IDEA Room & Board	4625
Federal Special Education - IDEA Discretionary	4630
Federal Special Education - IDEA - Other <i>(Describe & Itemize)</i>	4699
Total Federal Special Education	
CTE - PERKINS	
CTE - Perkins-Title IIIE Tech Prep	4770
CTE - Other <i>(Describe & kemize)</i>	4799
Total CTE – Perkins	

Total Stimulus Programs	
Race to the Top Program	
Race to the Top - Preschool Expansion Grant	
Title III – Instruction for English Learners & Immigrant Students	
Title III - English Language Acquistion	
McKinney Education for Homeless Children	4920
Title II - Eisenhower - Professional Development Formula	
Title II - Teacher Quality	
Title II - Part A - Supporting Effective Instruction - State Grants	
Federal Charter Schools	
State Assessment Grants	
Grant for State Assessments and Related Activities	
Medicaid Matching Funds - Administrative Outreach	
Medicaid Matching Funds - Fee-For-Service Program	
Other Restricted Grants Received from Fed. Govt. thru State <i>(Describe & Itemize)</i>	4998

PURSUING YOUR PURPOSE with





Resources

- <u>http://www.iasbo.org</u>
- <u>http://www.asbointl.org</u>
- <u>http://www.gfoa.org</u> (Government Finance Officers Assoc.)
- <u>http://www.gasb.org</u> (Governmental Accounting Standards Board)
- <u>http://www.isbe.net</u>
- <u>http://isbe.net/essa</u>
- IASBO, IASB, IASA publications
- Legislative updates
- Contact your colleagues!









CONTACT INFORMATION:

Joseph McCurdy Assistant Superintendent/CSBO Oak Lawn Community High School District #229 708-424-5200 jmccurdy@olchs.org

Griffin Sonntag Assistant Superintendent for Finance and Operations Pleasantdale School District 107 708-784-2172 gsonntag@d107.org

